Continuous and discrete Schrödinger systems with parity-time-symmetric nonlinearities

Amarendra K. Sarma, ^{1,*} Mohammad-Ali Miri, ² Ziad H. Musslimani, ³ and Demetrios N. Christodoulides ²

¹Department of Physics, Indian Institute of Technology Guwahati, Guwahati-781039, Assam, India

²CREOL/College of Optics, University of Central Florida, Orlando, Florida 32816, USA

³Department of Mathematics, Florida State University, Tallahassee, Florida 32306-4510, USA

(Received 22 October 2013; revised manuscript received 22 April 2014; published 30 May 2014)

We investigate the dynamical behavior of continuous and discrete Schrödinger systems exhibiting parity-time (PT) invariant nonlinearities. We show that such equations behave in a fundamentally different fashion than their nonlinear Schrödinger counterparts. In particular, the PT-symmetric nonlinear Schrödinger equation can simultaneously support both bright and dark soliton solutions. In addition, we study a discretized version of this PT-nonlinear Schrödinger equation on a lattice. When only two elements are involved, by obtaining the underlying invariants, we show that this system is fully integrable and we identify the PT-symmetry-breaking conditions. This arrangement is unique in the sense that the exceptional points are fully dictated by the nonlinearity itself.

DOI: 10.1103/PhysRevE.89.052918 PACS number(s): 05.45.Yv, 42.25.Bs, 11.30.Er

I. INTRODUCTION

Interest in non-Hermitian systems has been on the rise since the pioneering work of Bender and Boettcher which showed that a wide class of non-Hermitian Hamiltonians can exhibit entirely real spectra as long as they respect the conditions of parity and time (PT) symmetry [1]. Since then PT-symmetric Hamiltonian families have been a subject of intense research within the context of quantum mechanics [2-6]. In general, a necessary condition for a Hamiltonian $H=-\frac{1}{2}\frac{d^2}{dx^2}+V(x)$ to be PT symmetric is that the complex potential satisfies $V^*(-x) = V(x)$. Under this condition, the spectrum of the Schrödinger equation $H\psi = E\psi$ can be completely real. This is of course true as long as the system resides in the exact phase regime. On the other hand, if the imaginary component of this potential exceeds a certain threshold, the so-called PT-symmetry-breaking threshold, the PT symmetry will spontaneously break down and the spectrum will cease to be entirely real.

Recently, it has been suggested that optics can provide an ideal test bed for observing and studying the ramifications of such theories. This is due to the fact that, in optics, the paraxial equation of diffraction is mathematically isomorphic to the Schrödinger equation in quantum mechanics [7–9]. This analogy allowed observation of PT symmetry in optical waveguide structures and lattices [8-10]. In addition, several studies have showed that PT-symmetric optics can lead to alternative classes of optical structures and devices with altogether unique properties and functionalities [7–23]. These include power unfolding and breaking of the left-right symmetry [7], abrupt phase transitions [8], non-Hermitian Bloch oscillations [12], simultaneous lasing-absorbing [13,16], and selective lasing [18]. Moreover, unidirectional invisibility [23] and defect states with unconventional properties [10,23] have been also demonstrated. Finally PT-symmetric concepts have also been used in plasmonics [22], optical metamaterials [23], and coherent atomic medium [24].

On the other hand, nonlinear Schrödinger systems involving PT-symmetric linear potentials $[i\psi_z + \frac{1}{2}\psi_{xx} + V(x)\psi + |\psi|^2\psi = 0]$ have been intensely investigated within the last few years [25–35]. For example, these works include the effect of nonlinearity on beam dynamics in parity-time symmetric potentials [25], solitons in dual-core waveguides [26,27], nonlinear suppression of time reversal [28], dynamics of a chain of interacting PT-invariant nonlinear dimers [29], Bragg solitons in nonlinear PT-symmetric periodic potentials [30], and nonlinear interactions in PT-symmetric oligomers [31,32].

In general, however, the Kerr nonlinearity can dynamically induce an effective linear potential which may not necessarily be PT symmetric. As a result, this effective potential can dynamically break the even symmetry required for the real part of a PT potential. Once this symmetry is lost, the wave evolution in such nonlinear system is no longer bounded and hence a PT-breaking instability can ensue. Lately, Ablowitz and Musslimani considered the integrability of an alternative class of nonlinear highly nonlocal Schrödinger-like equations [36]. In this equation the standard third-order nonlinearity $|\psi|^2\psi$ is replaced with its PT-symmetric counterpart $\psi(x,z)\psi^*(-x,z)\psi(x,z)$. Interestingly, in this study it was shown that this equation is fully integrable since it possesses linear Lax pairs and an infinite number of conserved quantities [36].

In this work we study the PT-symmetric nonlinear Schrödinger equation (PTNLSE) in continuous media as well as in discrete systems. Our analysis indicates that the PTNLSE exhibits unique behavior in terms of solutions and dynamics. In particular, this equation admits both bright and dark solitons under the exact same conditions. In addition we study a discretized version of this equation in an infinite lattice of coupled elements and then in a two-element coupled system. We show that such PT coupler is fully integrable. This article is structured as follows. In Sec. II the PT-symmetric nonlinear Schrödinger equation is presented. Afterwards, in Sec. III we present a discretized version of the PT-symmetric nonlinear Schrödinger equation in an array of coupled elements. In Sec. IV we consider the two-element PT-symmetric nonlinear coupled system, followed by a stability analysis in Sec. V. The integrability of the PT-symmetric nonlinear

^{*}aksarma@iitg.ernet.in

coupler is discussed in Sec. VI followed by conclusions in Sec. VII.

II. PT-SYMMETRIC NONLINEAR SCHRÖDINGER EQUATION

The PT-symmetric nonlinear Schrödinger equation (PTNLSE) can be obtained from the standard nonlinear Schrödinger equation after replacing $\psi^*(x,z)$ with $\psi^*(-x,z)$. In other words,

$$i\psi_z + \frac{1}{2}\psi_{xx} + \psi(x,z)\psi^*(-x,z)\psi(x,z) = 0.$$
 (1)

This equation can in principle be viewed as a linear Schrödinger-like equation $i\psi_z + \frac{1}{2}\psi_{xx} + V(x,z)\psi(x,z) = 0$ with a *self-induced potential* of the form $V(x,z) = \psi(x,z)\psi^*(-x,z)$. Such a dynamic potential is parity-time symmetric in the sense that $V(x,z) = V^*(-x,z)$. It should be noted that Eq. (1) is nonlocal, i.e., the evolution of the field at the transverse coordinate x always requires information from the opposite point -x.

These types of nonlinearities may be found in various wave mixing phenomena under appropriate PT-symmetric settings. In passing, it should be noted that nonlocal nonlinearities are ubiquitous in nature; for example, it may arise from the fluctuation of the external linear potential confining the wave, as in the case of BECs in spatially and temporally fluctuating trapping potentials, and diffusion of charge carriers or atoms or molecules in atomic vapors [37,38]. Nonlinearities are also nonlocal in case of optical beams in nonlinear dielectric waveguides or waveguide arrays with random variation of refractive index, size, or waveguide spacing [39]. In addition, long-range interactions of molecules in nematic liquid crystals also result in nonlocal nonlinearities [40]. We emphasize that Eq. (1) describes a non-Hermitian system. In fact, by defining the total power $P = \int_{-\infty}^{+\infty} dx |\psi|^2$, one can directly show that power is not conserved during evolution and $\frac{dP}{dz} = \int_{-\infty}^{+\infty} dx |\psi|^2 [\psi \psi^*(-x,z) - \psi^* \psi(-x,z)]$. Before going into detail, it is worth noting that, in direct analogy with the standard Schrödinger equation, one can find an infinite number of constants of motion for Eq. (1) [36]. Here we mention the quasipower Q and the Hamiltonian H of this system [36]:

$$Q = \int_{-\infty}^{+\infty} dx \psi(x, z) \psi^*(-x, z), \tag{2a}$$

$$H = \frac{1}{2} \int_{-\infty}^{+\infty} dx [\psi_x(x, z) \psi_x^*(-x, z) - \psi^2(x, z) \psi^{*2}(-x, z)],$$

where ψ_x represents the first derivative of ψ with respect to x. These quantities can be obtained from their NLSE counterparts simply by replacing $\psi^*(x,z)$ with $\psi^*(-x,z)$.

It is straightforward to show that the PTNLSE, Eq. (1), admits a bright soliton solution:

$$\psi(x,z) = A \operatorname{sech}(Ax) \exp\left(i\frac{A^2}{2}z\right).$$
 (3)

Interestingly, unlike the standard NLSE, the PTNLSE of Eq. (1) admits at the same time a dark soliton solution as

well:

$$\psi(x,z) = A \tanh(Ax) \exp(-iA^2 z), \tag{4}$$

where A in both cases is a real constant representing the amplitude of these soliton states. Note that the standard NLSE can support only one of these two solutions, depending on the sign of dispersion or that of the nonlinear term. Furthermore one can show that the PTNLSE admits any symmetric solution of the NLSE (having positive nonlinearity) as well as any antisymmetric solution of the NLSE with negative nonlinearity. This may include higher-order soliton solutions [41] as well as traveling soliton waves provided they are taken in symmetrically positioned pairs.

It should be noted, however, that, in stark contrast with the standard NLSE, the solutions of PTNLSE are not invariant with respect to shifts in the transverse coordinate x. In fact, the solutions of Eq. (1) retain their shape during evolution in z as long as it remains centered around the origin of the x coordinate. For any shift from the center, the self-induced potential V(x,z) = $\psi(x,z)\psi^*(-x,z)$ nonlinearly breaks its PT symmetry in spite of the fact that it always respects the necessary condition of PT symmetry, i.e., $V^*(-x,z) = V(x,z)$. This spontaneous breaking of PT symmetry could be explained as follows: At a reference propagation distance z_0 , if $\psi(x,z_0)$ is symmetric or antisymmetric in x, i.e., $\psi(-x,z_0) = \pm \psi(x,z_0)$, then the dynamic potential is completely real, $V(x,z_0) = \pm |\psi(x,z_0)|^2$. If on the other hand, the field distribution is asymmetric, the dynamic potential exhibits an imaginary part which is necessarily antisymmetric. As long as this antisymmetric imaginary part is below a certain threshold, the system is stable. However, when the imaginary part increases above the threshold, this local PT symmetry spontaneously breaks down and results in exponential growth of the field, triggering instability.

The evolution dynamics of Eq. (1) when initially excited with either the bright or dark soliton solutions of Eqs. (3) and (4) are depicted in Figs. 1(a) and 1(b), respectively. As it was expected, such solutions retain their shape during propagation in z. On the other hand, Figs. 1(c) and 1(d) show the evolution of these same solutions when slightly shifted from the center. Clearly, such solutions are unstable as a result of spontaneous PT-symmetry breaking. The possibility of traveling soliton pairs and higher-order PTNLSE solitons is also depicted in Figs. 1(e) and 1(f).

It is not clear how this type of nonlinearity could be realized practically. However, taking cues from various recent experimental results related to PT symmetry in optics [8,9], it seems that a coupled waveguide system or an infinite array of waveguides may finally help us to realize such nonlinearities. Clearly, it may be worthwhile to study a discrete version of the PTNLSE, embodying the nonlinearity of Eq. (1).

III. DISCRETE PT-SYMMETRIC NONLINEAR SCHRÖDINGER EOUATION

To better understand the PT-symmetric nonlinear term in continuous systems, perhaps it is beneficial to see how it plays a role in discrete settings. In this section, we consider a discrete version of PTNLSE. This can be done by discretizing the

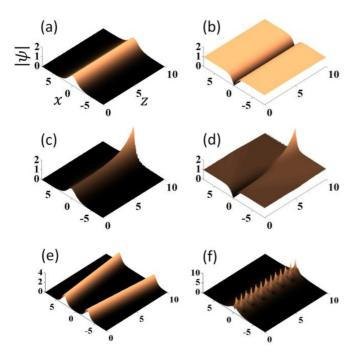


FIG. 1. (Color online) Numerical simulations of the propagation of the bright and dark solitons: (a) Bright soliton; (b) dark soliton; (c), (d) bright and dark soliton solutions becomes unstable when shifted from the center of PT symmetry; (e) pair of symmetrically positioned traveling solitons; (f) higher-order soliton.

transverse coordinate x into the discrete lattice sites $=0,\pm 1,$ $\pm 2,\ldots$. Under these conditions the discrete PTNLSE can be written as

$$i\frac{da_n(z)}{dz} + \kappa[a_{n+1}(z) + a_{n-1}(z)] + \rho a_{-n}^*(z)a_n^2(z) = 0, \quad (5)$$

where a_n denotes the field amplitude at the discrete lattice site n, κ represents the linear coupling coefficient between adjacent sites, and ρ is the coefficient of the PT-symmetric nonlinearity. According to Eq. (5) the field at location n is linearly coupled to adjacent sites n-1 and n+1 while it is nonlinearly coupled to the field at mirror site -n. Inspired by the invariant parameters of the continuous PTNLSE, it is straightforward to show that the discrete PTNLSE admits the following constants of motion:

$$Q = \sum_{n} a_n a_{-n}^*,\tag{6}$$

$$H = -\sum_{n} \left[\kappa (a_n a_{-n+1}^* + a_{-n}^* a_{n+1}) + \frac{\rho}{2} \left(a_n^2 a_{-n}^{*2} \right) \right]. \tag{7}$$

Stationary soliton solutions of Eq. (5) can be found by assuming $a_n = A_n \exp(i\mu z)$ which leads to $\kappa(A_{n+1} + A_{n-1}) + \rho A_{-n}^* A_n^2 = \mu A$. Obviously, by assuming even $(A_{-n} = A_n)$ and odd $(A_{-n} = -A_n)$ solutions, this last equation turns into the discrete NLSE in a standard array of optical waveguide with focusing and defocusing nonlinearity [42]. As a result, Eq. (5) admits standard solutions of nonlinear waveguide arrays with both focusing and defocusing nonlinearity at the same time. Numerical results (based on the Newton-Raphson method) show the presence of all such solitary wave solutions.

In general, however, such discrete solitons lack an analytical expression. On the other hand, as we will show in the next section, a two-element coupler with a PT-symmetric nonlinearity is fully integrable.

IV. PT-SYMMETRIC NONLINEAR COUPLER

We next consider the discrete PTNLSE where only two elements are taken into account. In this regard we study a two-dimensional system embodying the nonlinearity of Eq. (1). This is expressed by a system of two coupled differential equations describing a PT-symmetric nonlinear coupler:

$$i\frac{da(z)}{dz} + \kappa b(z) + \rho b^*(z)a^2(z) = 0,$$
 (8a)

$$i\frac{db(z)}{dz} + \kappa a(z) + \rho a^*(z)b^2(z) = 0.$$
 (8b)

This set of coupled equations describes the physical situation reasonably well when a cw beam is launched into an array of two waveguides, each waveguide exhibiting a nonlocal PT-symmetric nonlinearity as described above. Here a and b represent the modal field amplitudes in the nonlinear coupler, κ is the coupling constant, and ρ is associated with the strength of the nonlinearity. As opposed to standard nonlinear Kerr couplers [43,44], here the nonlinearity obeys PT symmetry. It is important to note that this arrangement is PT symmetric in a nonlinear sense as opposed to other systems where this symmetry is introduced in a linear fashion [35]. As in the continuous case, these coupled equations describe a nonconservative system. In other words, unlike a Hermitian system, the total power in the system $P = |a|^2 + |b|^2$ is not conserved. On the other hand, it is straightforward to show that the discrete counterparts of the quasipower and Hamiltonian invariants do exist and are given by

$$Q = a^*b + b^*a, (9)$$

$$H = -\kappa(|a|^2 + |b|^2) - \frac{\rho}{2}(a^2b^{*2} + b^2a^{*2}).$$
 (10)

The presence of these two constants of motion implies that Eqs. (8a) and (8b) are in fact integrable. In direct analogy with the standard nonlinear coupler [45] one can find the following two nonlinear supermodes of Eq. (8):

$$\begin{pmatrix} a \\ b \end{pmatrix} = \begin{pmatrix} +A_0 \\ +A_0 \end{pmatrix} e^{i(+\kappa + \rho A_0^2)z},$$
 (11a)

$$\begin{pmatrix} a \\ b \end{pmatrix} = \begin{pmatrix} +A_0 \\ -A_0 \end{pmatrix} e^{i(-\kappa - \rho A_0^2)z}.$$
 (11b)

Here the parameter A_0 is an arbitrary real constant. It should be noted that the first and the second solutions represent the symmetric and antisymmetric nonlinear supermodes of the standard nonlinear coupler [45] in the presence of focusing and defocusing nonlinearity, respectively. Quite interestingly, one can show that in addition to these one-parameter supermodes, Eq. (8) also admits a pair of *fixed point* nonlinear supermodes:

$$\begin{pmatrix} a \\ b \end{pmatrix} = \sqrt{\kappa/\rho} \begin{pmatrix} +1 \\ +e^{+i\theta} \end{pmatrix} e^{+i2\kappa\cos(\theta)z},$$
 (12a)

$$\begin{pmatrix} a \\ b \end{pmatrix} = \sqrt{\kappa/\rho} \begin{pmatrix} +1 \\ -e^{-i\theta} \end{pmatrix} e^{-i2\kappa\cos(\theta)z}.$$
 (12b)

In this case there is a phase difference of θ between the two channels. Even though the amplitudes are fixed to $\sqrt{\kappa/\rho}$ the phase difference θ can take any arbitrary values between 0 and 2π . Specifically, for $\theta=0$ these two solutions reduce to the symmetric and antisymmetric solutions of Eqs. (8a) and (8b) with $A_0=\sqrt{\kappa/\rho}$. Again, for $\theta=\pi/2$ these two solutions collapse to the stationary solution $(a,b)=\sqrt{\kappa/\rho}(1,i)$. It is worth noting that, in general, the fixed point solutions appear in dissipative nonlinear systems involved with gain and loss [46]. As mentioned before, here the nonlinearity solely plays the role of an effective gain or loss in this system.

V. STABILITY ANALYSIS OF THE SUPERMODES

The stability of the nonlinear supermodes of Eq. (8) can be investigated in the same manner as in continuous media. To investigate the stability of the supermode of Eq. (11a), we consider the following solution:

$$\begin{pmatrix} a \\ b \end{pmatrix} = \begin{pmatrix} +A_0 + \varepsilon(z) \\ +A_0 - \varepsilon(z) \end{pmatrix} e^{i(+\kappa + \rho A_0^2)z},$$
 (13)

where $|\varepsilon| \ll A_0$ is a small perturbation to the supermode. Using this relation in Eq. (8) and after neglecting higher-order terms in ε one finds the following evolution equation for the perturbation ε :

$$i\frac{d\varepsilon}{dz} - 2\kappa\varepsilon + \rho A_0^2[\varepsilon(z) - \varepsilon^*(z)] = 0. \tag{14}$$

After using the ansatz $\varepsilon = \varepsilon_r \cos(\mu z) + i\varepsilon_i \sin(\mu z)$ in Eq. (14) and solving the underlying eigenvalue problem one gets $\mu^2 = 4\kappa^2(1-\frac{\rho}{\kappa}A_0^2)$. Therefore the even supermode [Eq. (11a)] is stable as long as $-\sqrt{\kappa/\rho} < A_0 < +\sqrt{\kappa/\rho}$. Similarly one can study the stability of the antisymmetric supermode [Eq. (11b)] under the action of perturbations as follows:

$$\begin{pmatrix} a \\ b \end{pmatrix} = \begin{pmatrix} +A_0 + \varepsilon(z) \\ -A_0 + \varepsilon(z) \end{pmatrix} e^{i(-\kappa - \rho A_0^2)z},$$
 (15)

which leads to the exact same stability region, i.e., the odd supermode is also stable as long as $-\sqrt{\kappa/\rho} < A_0 < +\sqrt{\kappa/\rho}$. Finally, one can show that the fixed point solutions are always unstable.

A numerical study of Eq. (8) justifies these results. Figure 2 depicts the evolution dynamics of a and b for different initial values $a(z=0)=a_0$ and $b(z=0)=b_0$. The evolution of the symmetric supermode with and without perturbations is plotted in Figs. 2(a)–2(d) in two different regimes $A_0 < \sqrt{\kappa/\rho}$ and $A_0 > \sqrt{\kappa/\rho}$. On the other hand, Figs. 2(e)–2(h) depict the evolution dynamics for a single channel excitation where $b_0=0$.

According to this figure, Eq. (8) exhibits a thresholdlike behavior that resembles the linear PT-symmetric coupler [18].

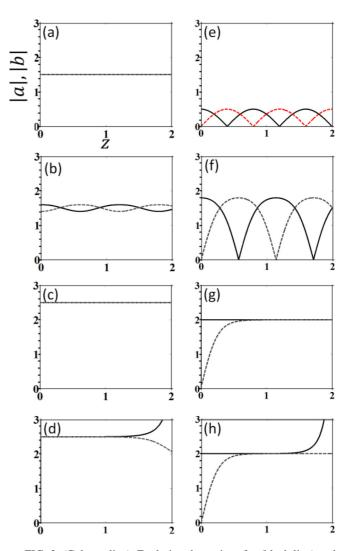


FIG. 2. (Color online) Evolution dynamics of a (black line) and b (dashed gray line) for different initial conditions when $\kappa=4$ and $\rho=1$. (a) $a_0=b_0=1.5$; (b) $a_0=1.6$, $b_0=1.4$; (c) $a_0=b_0=2.5$; (d) $a_0=2.50001$, $b_0=1.49999$; (e) $a_0=0.5$, $b_0=0$; (f) $a_0=1.8$, $a_0=0$; (g) $a_0=2$, $a_0=0$; (h) $a_0=2.000001$, $a_0=0$.

Indeed, as we will show in the next section, $\sqrt{\kappa/\rho}$ is a critical value showing the onset of PT-symmetry breaking. If the initial values of any of these two variables a and b exceed $\sqrt{\kappa/\rho}$, the system becomes unstable.

VI. PT-SYMMETRIC NONLINEAR COUPLER: STOKES PARAMETERS—ANALYSIS

In this section, by using the Stokes parameters of the system we further investigate the integrability of this PT-symmetric nonlinear coupler. We define the set of Stokes parameters as follows:

$$S_0 = aa^* + bb^*, (16a)$$

$$S_1 = aa^* - bb^*, (16b)$$

$$S_2 = a^*b + b^*a, (16c)$$

$$S_3 = i(a^*b - b^*a). (16d)$$

It should be noted that S_2 is a constant of motion [see Eq. (9)]. By definition all these parameters are real and satisfy the following condition:

$$S_0^2 = S_1^2 + S_2^2 + S_3^2. (17)$$

By using Eqs. (16) and (17) it is straightforward to show that the evolution of the Stokes parameters is governed by the following set of nonlinear equations:

$$\frac{dS_0}{dz} = -\rho S_1 S_3,\tag{18a}$$

$$\frac{dS_1}{dz} = 2\kappa S_3 - \rho S_0 S_3,\tag{18b}$$

$$\frac{dS_2}{dz} = 0, (18c)$$

$$\frac{dS_3}{dz} = -2\kappa S_1. \tag{18d}$$

Equations (18a) and (18d) together lead to $\frac{dS_0}{dz} = \frac{\rho}{4\kappa} \frac{dS_3^2}{dz}$ which shows that $S_0 = \frac{\rho}{4\kappa} S_3^2 + C$ where $C = S_0 - \frac{\rho}{4\kappa} S_3^2$ is another constant of motion. In addition, Eqs. (18b) and (18d) lead to $\frac{d^2S_3}{dz^2} = -2\kappa(2\kappa S_3 - \rho S_0 S_3)$. Combining these two latter relations we reach the following equation:

$$\frac{d^2S_3}{dz^2} = \frac{\rho^2}{2}S_3^3 + (2\kappa\rho C - 4\kappa^2)S_3. \tag{19}$$

This is the so-called Duffing equation which can be solved analytically by using Jacobian elliptic functions [47]. Instead of solving this equation, however, here we restrict our attention in finding the PT instability criterion. As we will see this can also be obtained by simple graphical methods. In order to find the onset of this PT-symmetry-breaking instability, we first assume that the coupler is excited with the initial condition $a(z = 0) = a_0$ and $b(z = 0) = b_0$ which are, in general, complex. From Eqs. (17) and (18), we have

$$S_0 = \frac{\rho}{4\kappa} S_3^2 + C,$$
 (20a)

$$S_0^2 = S_1^2 + S_3^2 + D. (20b)$$

Here the two constants $C = S_0 - \frac{\rho}{4\kappa} S_3^2$ and $D = S_2^2$ can be uniquely determined in terms of the initial conditions:

$$D = a_0^{*2} b_0^2 + a_0^2 b_0^{*2} + 2|a_0|^2 |b_0|^2, (21a)$$

$$C = |a_0|^2 + |b_0|^2 + \frac{\rho}{4\kappa} \left(a_0^{*2} b_0^2 + a_0^2 b_0^{*2} - 2|a_0|^2 |b_0|^2 \right). \tag{21b}$$

Obviously, the curve obtained from the intersection of these two surfaces determines the evolution trajectory. If the trajectory is closed the system will be stable; on the other hand if the trajectory opens to infinity the system will be unstable. Figure 3 illustrates these two surfaces in three different regimes. Figure 3(a) shows the stable case, Fig. 3(b) shows the threshold of instability, while Fig. 3(c) corresponds to an unstable case. In each case the right-hand-side panel shows the cross section in the S_0S_3 plane.

According to this figure, to have a stable solution, the two surfaces described in Eq. (21) should intersect in the S_0S_3

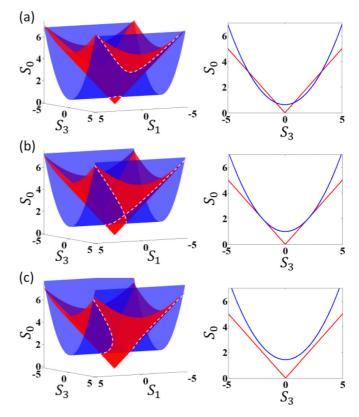


FIG. 3. (Color online) Intersection of the two surfaces described by $S_0^2 = S_1^2 + S_3^2 + D$ (red) and $S_0 = \frac{\rho}{4\kappa}S_3^2 + C$ (blue). The dashed white line shows the intersection curves. For all cases $\frac{\rho}{\kappa} = 1$. The initial conditions used are (a) $a_0 = 0.8$, $b_0 = 0$; (b) $a_0 = 1$, $b_0 = 0$; and (c) $a_0 = 1.2$, $b_0 = 0$. In each case the right-hand panel shows a cross section of the left-hand panel in the S_0S_3 plane.

plane $(S_1=0)$. In other words, the pair of equations $S_0^2=S_3^2+D$ and $S_0=\frac{\rho}{4\kappa}S_3^2+C$ should have a valid solution. This means that the combination of the two equations, i.e., $S_0^2-\frac{4\kappa}{\rho}S_0+(\frac{4\kappa}{\rho}C-D)=0$ should have real solutions. Therefore $\Delta=(\frac{4\kappa}{\rho})^2-4(\frac{4\kappa}{\rho}C-D)$ should be a positive quantity. After writing C and D in terms of the initial conditions [Eq. (21)] the latter condition can be simplified as follows:

$$\Delta = \left(\frac{\kappa}{\rho}\right)^2 - \left(\frac{\kappa}{\rho}\right) (|a_0|^2 + |b_0|^2) + |a_0|^2 |b_0|^2.$$
 (22)

According to this relation and based on the initial conditions three different regimes can be distinguished: (a) If $|a_0| < \sqrt{\kappa/\rho}$ and $|b_0| < \sqrt{\kappa/\rho}$ the discriminant Δ is positive and in this case the PT coupler is stable. (b) If $|a_0| = \sqrt{\kappa/\rho}$ or $|b_0| = \sqrt{\kappa/\rho}$ the discriminant Δ is zero and the PT coupler lies on the threshold of instability. (c) If $|a_0| > \sqrt{\kappa/\rho}$ or $|b_0| > \sqrt{\kappa/\rho}$ then Δ is negative and the PT coupler is unstable.

VII. CONCLUSIONS

In conclusion we have studied the Schrödinger equation in the presence of a nonlocal nonlinearity which respects PT symmetry. We showed that such equation shows unique behavior. In particular it admits both bright and dark solitons at the same time. The experimental realization of such nonlinearities in a continuous system may be a huge challenge. However, discrete systems such as a lattice or a coupled waveguide may facilitate such realization. Therefore, we also considered a discretized version of the PT symmetric nonlinear Schrödinger equation. When only two elements were involved, we showed that such system is fully integrable in terms of elliptic functions. Finally, by using Stokes parameters we obtained an analytical expression for the PT-symmetry-breaking instability threshold.

ACKNOWLEDGMENTS

The authors thank the anonymous reviewers for their positive and critical comments which helped in improving the presentation of the work. A.K.S. gratefully acknowledges the support of Indo-US Science and Technology forum through an Indo-US research fellowship and financial support from DST, Government of India (Grant No. SB/FTP/PS-047/2013). We also acknowledge the financial support from NSF (Grant No. ECCS-1128520) and AFOSR (Grants No. FA9550-12-1-0148 and No. FA9550-14-1-0037).

- C. M. Bender and S. Boettcher, Phys. Rev. Lett. 80, 5243 (1998).
- [2] C. M. Bender, S. Boettcher, and P. N. Meisinger, J. Math. Phys. 40, 2201 (1999).
- [3] C. M. Bender, D. C. Brody, and H. F. Jones, Phys. Rev. Lett. 89, 270401 (2002).
- [4] C. M. Bender, Rep. Prog. Phys. 70, 947 (2007).
- [5] A. Mostafazadeh, J. Phys. A 36, 7081 (2003).
- [6] C. M. Bender, D. C. Brody, and H. F. Jones, Phys. Rev. D 70, 025001 (2004).
- [7] R. El-Ganainy, K. G. Makris, D. N. Christodoulides, and Z. H. Musslimani, Opt. Lett. 32, 2632 (2007); K. G. Makris, R. El-Ganainy, D. N. Christodoulides, and Z. H. Musslimani, Phys. Rev. Lett. 100, 103904 (2008).
- [8] C. E. Ruter, K. G. Makris, R. El-Ganainy, D. N. Christodoulides, M. Segev, and D. Kip, Nat. Phys. 6, 192 (2010); A. Guo, G. J. Salamo, D. Duchesne, R. Morandotti, M. Volatier-Ravat, V. Aimez, G. A. Siviloglou, and D. N. Christodoulides, Phys. Rev. Lett. 103, 093902 (2009).
- [9] A. Regensburger, C. Bersch, M.-A. Miri, G. Onishchukov,
 D. N. Christodoulides, and U. Peschel, Nature 488, 167 (2012);
 A. Regensburger, M.-A. Miri, C. Bersch, J. Nager,
 G. Onishchukov, D. N. Christodoulides, and U. Peschel, Phys. Rev. Lett. 110, 223902 (2013).
- [10] M.-A. Miri, A. Regensburger, U. Peschel, and D. N. Christodoulides, Phys. Rev. A 86, 023807 (2012).
- [11] M. C. Zheng, D. N. Christodoulides, R. Fleischmann, and T. Kottos, Phys. Rev. A 82, 010103 (2010).
- [12] S. Longhi, Phys. Rev. Lett. 103, 123601 (2009).
- [13] Y. D. Chong, L. Ge, and A. D. Stone, Phys. Rev. Lett. 106, 093902 (2011).
- [14] A. Szameit, M. C. Rechtsman, O. Bahat-Treidel, and M. Segev, Phys. Rev. A 84, 021806 (2011).
- [15] E.-M. Graefe and H. F. Jones, Phys. Rev. A 84, 013818 (2011).
- [16] S. Longhi, Phys. Rev. A 82, 031801 (2010).
- [17] Y. N. Joglekar and J. L. Barnett, Phys. Rev. A 84, 024103 (2011)
- [18] M.-A. Miri, P. LiKamWa, and D. N. Christodoulides, Opt. Lett. 37, 764 (2012).
- [19] M. Liertzer, L. Ge, A. Cerjan, A. D. Stone, H. E. Tureci, and S. Rotter, Phys. Rev. Lett. 108, 173901 (2012).
- [20] B. Midya, B. Roy, and R. Roychoudhury, Phys. Lett. A 374, 2605 (2010).
- [21] M.-A. Miri, M. Heinrich, and D. N. Christodoulides, Phys. Rev. A 87, 043819 (2013).

- [22] H. Benisty, A. Degiron, A. Lupu, A. De Lustrac, S. Chenais, S. Forget, M. Besbes, G. Barbillon, A. Bruyant, S. Blaize, and G. Lerondel, Opt. Express. 19, 18004 (2011).
- [23] M. Kulishov, J. Laniel, N. Belanger, J. Azana, and D. Plant, Opt. Express. 13, 3068 (2005); L. Feng, Y.-L. Xu, W. S. Fegadolli, M.-H. Lu, J. E. B. Oliveira, V. R. Almeida, Y.-F. Chen, and A. Scherer, Nat. Mater. 12, 108 (2013); Z. Lin, H. Ramezani, T. Eichelkraut, T. Kottos, H. Cao, and D. N. Christodoulides, Phys. Rev. Lett. 106, 213901 (2011).
- [24] J. Sheng, M.-A. Miri, D. N. Christodoulides, and M. Xiao, Phys. Rev. A 88, 041803(R) (2013).
- [25] Z. H. Musslimani, K. G. Makris, R. El-Ganainy, and D. N. Christodoulides, Phys. Rev. Lett. 100, 030402 (2008).
- [26] Yu. V. Bludov, V. V. Konotop, and B. A. Malomed, Phys. Rev. A 87, 013816 (2013).
- [27] R. Driben and B. A. Malomed, Opt. Lett. **36**, 4323 (2011)
- [28] A. A. Sukhorukov, Z. Xu, and Y. S. Kivshar, Phys. Rev. A 82, 043818 (2010).
- [29] S. V. Suchkov, B. A. Malomed, S. V. Dmitriev, and Y. S. Kivshar, Phys. Rev. E 84, 046609 (2011).
- [30] M.-A. Miri, A. B. Aceves, T. Kottos, V. Kovanis, and D. N. Christodoulides, Phys. Rev. A 86, 033801 (2012).
- [31] K. Li and P. G. Kevrekidis, Phys. Rev. E 83, 066608 (2011).
- [32] M. Duanmu, K. Li, R. L. Horne, P. G. Kevrekidis, and N. Whitaker, Philos. Trans. R. Soc., A 371, 20120171 (2013).
- [33] N. V. Alexeeva, I. V. Barashenkov, A. A. Sukhorukov, and Y. S. Kivshar, Phys. Rev. A 85, 063837 (2012).
- [34] S. Nixon, L. Ge, and J. Yang, Phys. Rev. A **85**, 023822 (2012).
- [35] H. Ramezani, T. Kottos, R. El-Ganainy, and D. N. Christodoulides, Phys. Rev. A 82, 043803 (2010).
- [36] M. J. Ablowitz and Z. H. Musslimani, Phys. Rev. Lett. 110, 064105 (2013).
- [37] F. Maucher, E. Siminos, W. Krolikowski, and S. Skupin, New J. Phys. 15, 083055 (2013).
- [38] S. P. Cockburn, H. E. Nistazakis, T. P. Horikis, P. G. Kevrekidis, N. P. Proukakis, and D. J. Frantzeskakis, Phys. Rev. Lett. 104, 174101 (2010).
- [39] T. Pertsch, U. Peschel, J. Kobelke, K. Schuster, H. Bartelt, S. Nolte, A. Tunnermann, and F. Lederer, Phys. Rev. Lett. 93, 053901 (2004).
- [40] C. Conti, M. Peccianti, and G. Assanto, Phys. Rev. Lett. 92, 113902 (2004).
- [41] Y. S. Kivshar and G. P. Agrawal, *Optical Solitons: From Fibers to Photonic Crystals* (Academic Press, San Diego, 2003).

- [42] D. N. Christodoulides, F. Lederer, and Y. Silberberg, Nature 424, 817 (2003); F. Lederer, G. I. Stegeman, D. N. Christodoulides, G. Assanto, M. Segev, and Y. Silberberg, Phys. Rep. 463, 1 (2008).
- [43] S. M. Jensen, IEEE J. Quantum Electron. 18, 1580 (1982).
- [44] A. A. Mayer, Sov. J. Quantum Electron. 14, 101 (1984).
- [45] A. Yariv, Quantum Electronics, 3rd ed. (Wiley, Hoboken, NJ, 1989).
- [46] N. Akhmediev and A. Ankiewicz, *Dissipative Solitons: From Optics to Biology and Medicine* (Springer, Berlin, 2008).
- [47] H. T. Davis, *Introduction to Nonlinear Differential and Integral Equations* (Dover, New York, 1962).